

DESCRIPTION

The UHF- R° is a professional, wireless technology engineered for the most demanding touring environments and installations.

UHF-R® wireless systems offer unprecedented flexibility and versatility. Using multiple frequency bands, up to 160 compatible systems can be used simultaneously. Individual frequency bands deliver up to 60 compatible systems per band. The UHF-R also includes infrared synchronization that allows you to configure transmitter settings from the receiver. With multiple system operation and interchangeable components, UHF-R systems also offer a choice of Single or Dual Channel Diversity Receivers.

SYSTEM FEATURES

Shure UHF-R® Wireless Systems offer many exceptional features, including:

Auto Frequency Selection/Scan

Locates a clear channel instantly

Auto Transmitter Sync

• Infrared (IR) sync automatically synchronizes the transmitter and receiver

Networking

Each receiver has an RJ-45 port on the back that lets you connect to an Ethernet network. Networking receivers provides the following benefits:

- Makes channel setup faster and easier
- Allows you to monitor and control multiple receivers using the Shure Wireless Workbench PC Software

RF Distribution Ports

Use the RF distribution ports to share the signal from a single pair of antennas with up to 10 single or dual receivers within the same frequency band. The RF ports eliminate the need for antenna splitters or distribution amplifiers. Active circuitry minimizes insertion losses, preserving signal quality. Input filtering keeps the signal free from out-of-band interference. Distribution circuitry is active only when additional receivers are connected to the RF distribution ports. When not used, the port circuitry is bypassed, allowing the receiver to be used as a stand-alone component.

Shure's Wireless Workbench Software

Key benefits of current Wireless Workbench software include:

- · Fast network setup of large groups of wireless systems:
- Scans current RF environment.
- Plots RF history, using an individual transmitter to identify potential areas of weak signals and dropouts.
- · Remote monitoring and control of multiple wireless systems.
- Wireless Workbench provides faster setup and more complete control.
- Automatic Frequency Selection Wizard: Will scan and select open frequencies, applying them to all Shure UHF-R receivers in network (and ultimately to connected networks of current UHF series receivers as well).
- Comprehensive Infra-Red (IR) Auto Sync/Automatic Transmitter Setup: PC control
 of transmitter sync with corresponding receiver. Syncs frequency, lockouts, power
 setting, custom groups.
- Frequency Compatibility Calculator Wizard: By scanning the RF environment and then considering all networked hardware models, Wireless Workbench recommends frequencies for all specified wireless systems (including PSM systems, and competitive product). While this feature has a proprietary slant, a generic hardware "template" will be available for those users who insist on networking with non-Shure products)
- The Band Limiting feature allows manufacturer or service center to set Network frequency band parameters, to align with any country/regional RF usage guidelines that might conflict with the available bandwidth.
 Custom Frequency Group Creation allows customization of frequency groups to be
- Custom Frequency Group Creation allows customization of frequency groups to be used in specific locations. May require advanced wireless aptitude, or assistance from Shure's Applications departments.

Shure's patented Audio Reference Companding

 Delivers a crystal clear audio transmission, superior to conventional wireless technology

UR4S+ & UR4D+ DIVERSITY RECEIVER FEATURES:

- Up to 2,400 selectable frequencies across up to 60 MHz bandwidth
- Track Tuning Filtering Technology (on all 60 MHz or greater products).
- Up to 40 preset compatible systems/band (up to 160 with multiple bands).
- Network Automatic Frequency Selection
- Automatic Transmitter sync (including custom Group Upload)
- Flash memory to store six 60-channel custom frequency groups
- Shure's Patented Audio Reference Companding
- · Multi-function bit-mapped backlit LCD
- · Built-in USB & Ethernet network Control/Monitoring
- AMX/Crestron Compatible
- Remoteable 1/2 wave antenna
- Temperature-activated fan ensures top performance in high temperature environments. Clean fan screen as needed to remove dust.
- MARCAD® diversity

HANDHELD AND BODYPACK TRANSMITTERS FEATURES

- Switchable RF Power (10/50 & 10/100 mW), country dependent
- Low profile, compact bodypack design
- · Frequency and Power Lockout
- Bit-mapped Backlit LCD
- 2 AA Batteries Up to 9.5 hours continuous use (low power)
- Automatic Transmitter Setup
- All-metal die-cast construction
- Light-weight magnesium bodypack
- Flexible bodypack antenna Reversible Belt Clip

UHF-R™ Wireless System Specifications

Frequency Range and Transmitter Output Power

Band	Range	Transmitter power (Nominal mW)		
		Handheld	Bodypack	
G1	470-530 MHz	10 / 50	10 / 100	
G1E	470-530 MHz	10 / 50	10 / 50	
H4	518-578 MHz	10 / 50	10 / 100	
H4E	518-578 MHz	10 / 50	10 / 50	
J5	578-608, 614-638	10 / 50	10 / 100	
J5E	578-638 MHz	10 / 50	10 / 50	
K4E	606-666	10 / 50	10 / 50	
L3	638-698 MHz	10 / 50	10 / 100	
L3E	638-698 MHz	10 / 50	10 / 50	
Q5	740-814 MHz	10 / 50	10 / 50	
R9	790-865 MHz	10 / 50	10 / 50	
Q6	740-752 MHz	10	10	
A24	779-788 / 797-806 MHz	10	10	
JBX	806-810 MHz	10	10	
Q10A	740-798 MHz	10 / 50	10 / 50	
R16	794-806 MHz	10/50	10/50	
R18	794-806 MHz	10 Only	10 Only	
X1	944-952 MHz	10/50	10/100	

NOTE

This Radio equipment is intended for use in musical professional entertainment and similar applications.

This Radio apparatus may be capable of operating on some frequencies not authorized in your region. Please contact your national authority to obtain information on authorized frequencies and RF power levels for wireless microphone products.

RF Carrier Frequency Range

470-952 MHz, depending on region

Working Range

UR1, UR2:150 m (500 ft.), under typical conditions

500 m (1600 ft) line-of-sight, outdoors for a single system

NOTE: Actual working range depends on RF signal absorption, reflection and

interference

Audio Frequency Response

40 - 18,000 Hz,(+1 dB, -3 dB).

NOTE: Overall system frequency response depends on microphone element

Gain Adjustment Range UR1: -20 to +35 dB

UR2: -10 to +20 dB

Modulation

FM (45 kHz max. deviation), compander system with pre- and de-emphasis

RF Power Output

See table above

Dynamic Range

>105 dB, A-weighted

Image Rejection >110 dB typical

RF Sensitivity

UR4S+	UR4D+
	–107 dBm Typical 12 dB SINAD
−105 dBm Typical 30 dB SINAD	–102 dBm Typical 30 dB SINAD

Spurious Rejection

>90 dB typical

Ultimate Quieting (ref. 45 kHz deviation)

>100 dB, A-weighted

Signal Polarity

Positive pressure on microphone diaphragm (or positive voltage applied to tip of WA302 phone plug) produces positive voltage on XLR output pin 2 with respect to XLR pin 3 and on the tip of the 1/4-inch

output jack

System Distortion (ref. ± 45 kHz deviation, 1 kHz modulation)

<0.3% Total Harmonic Distortion typical

Power Requirements

UR1, UR2: Two 1.5V AA batteries UR4: 100 to 240 Vac, 50/60 Hz

Current Drain

UR1, UR2: 180 mA max. (normal RF power setting)

240 mA max. (high RF power setting)

UR4D+, UR4S+: 0.8 Amps max.

Battery Life (Typical)

UR1, UR2: 9.5 hours (low power) 6 hours (high power)

Operating Temperature Range

-18° to +57° C (0° to +135° F)

NOTE: Battery characteristics may limit this range

Electrical safety approval is based on a maximum ambient temperature of 35°C (95°F). NOTE:

Overall Dimensions

98 mm L x 60 mm W x 17 mm D (3.84 x 2.38 x 0.66 in.)

UR2/SM58 261 mm L x 51 mm Dia. (10.27 x 2 in.) 261 mm L x 51 mm Dia. (10.27 x 2 in.) 254 mm x 51 mm Dia. (10 x 2 in.) UR2/SM86: UR2/SM87A: UR2/BFTA 58: 258 mm L x 51 mm Dia. (10.15 x 2 in.)

UR2/BETA 87A. UR2/BETA 87C: 254 mm x 51 mm Dia. (10 x 2 in.) UR2/KSM9/BK.

UR2/KSM9/SL:

250 mm x 49 mm Dia. (9 7/8 x 15/16 in.) 44 mm H x 483 mm W x 366 mm D (1.72 x 19.00 x 14.39 in.) UR4S+/UR4D+:

Net Weight

UR1: 97 g (3.4 oz.) without battery UR2/SM58: 356 g (12.6 oz.) without battery 314 g (11.1oz.) without battery 317 g (11.2 oz.) without battery UR2/BETA 58: UR2/SM86: UR2/SM87A 298 g (10.5 oz.) without battery UR2/BETA 87A U2/BETA 87C: 325 g (11.5 oz) without battery

UR2/KSM9/BK, UR2/KSM9/SL: 410 g (14.4 oz.) without battery) 4.8 kg (10.6 lbs) 5.0 kg (11.0 lbs) UR4S+:

UR4D+:

Housing:

UR1 Cast magnesium UR2:

Aluminum die-cast handle and aluminum machined battery

UR4S+, UR4D+: Galvanized steel

CERTIFICATION

UR1, UR2, UR4S+, UR4D+

This Class B digital apparatus complies with Canadian ICES-003.

Cet appareil numérique de la classe B est conforme à la norme NMB-003 du Canada.

Meets requirements of EMC standards EN 300 422 Parts 1 and 2 and EN 301 489

Meets essential requirements of European R&TTE Directive 99/5/EC, eligible to bear the CE mark. (€ 0682 ①

UR1, UR2

Certified under FCC Part 74. (FCC ID: DD4UR1, DD4UR2). Certified by IC in Canada under RSS-123 and RSS-102. (IC: 616A-UR1, 616A-UR2).

Emission Designator: 120KF3E

UR4S+, UR4D+

Approved under the Declaration of Conformity (DoC) provision of FCC Part 15. Certified in Canada by IC to RSS-123. (IC: 616A-UR4P). Conforms to Australian EMC requirements and is eligible for C-Tick marking.

Have been granted the following Country Safety Approvals:

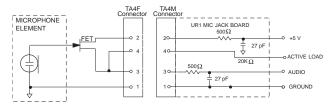
cULus Mark for US and Canada: Meets UL6500 and CSA/CAN E60065. UL GS-Certified to EN60065.

Operation of this device is subject to the following two conditions: (1) this device may not cause interference, and (2) this device must accept any inter-ference, including interference that may cause undesired operation of the device.

The CE Declaration of Conformity can be obtained from Shure Incorporated or any of its European representatives. For contact information please visit www.shure.com The CE Declaration of Conformity can be obtained from:

www.shure.com/europe/compliance

Wiring



NOTE: LAVALIER MIC TIES PINS 3 AND 4 TOGETHER; GUITAR CABLE DOES NOT.

INPUTS AND OUTPUTS

UR1 Transmitter Audio Input	
Connector:	4-Pin male mini connector (TA4M)
Input Configuration:	Unbalanced, active
Actual Impedance:	>1 MΩ
Maximum Input Level: 1 kHz, 1% THD	+10 dBu (sensitivity 0 dB)) +20 dBu (sensitivity –10 dB)
TA4M Connector Pin Assignments:	Pin 1: Ground Pin 2: +5 Vdc bias Pin 3: Audio Pin 4: Tied through active load (on main board) to Ground. (On instrument adapter cable, Pin 4 floats)

UR1 Transmitter RF Output

Connector:	SMA
Actual Impedance:	50 Ω
Pin Assignments:	Shell = Ground
	Center = Signal

UR2 Transmitter Audio Input

Input Configuration:	Unbalanced, active
Actual Impedance:	>1 MΩ
Maximum Input Level:	+4.8 dBu
1 kHz, 1% THD	

UR2 Transmitter RF Output

Connector:	SMA
Actual Impedance:	50 Ω
	Shell = Ground Center = Signal

Receiver Input

	Antenna	Power
Connector Type:	BNC	IEC
Actual Impedance:	50 Ω	-
Nominal Input Level:	−95 to −30 dBm	100-240 VAC,50/60 Hz
Maximum Input Level:	-20 dBm	240 VAC, + 10%, 50/60 Hz
Pin Assignments:	Shell = Ground Center = Signal	IEC Standard
Bias Voltage*	12.2 Vdc @ 150 mA maximum	N/A

^{*} For remote antenna amplifiers

RF Distribution Ports

	RF IN	RF OUT
Connector Type	BNC	BNC
Vdc Bias	12 Vdc @ 150 mA	N/A

Receiver Audio Output

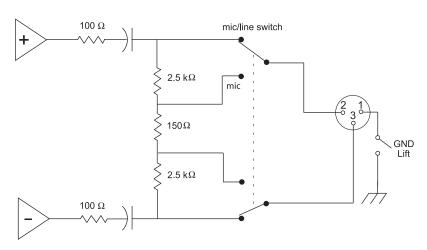
	Monitor (1/4" Headphone)	1/4" Phone	XLR
Output Configuration:	Unbalanced mono, 1/4 inch	Impedance Balanced	Electrically Balanced
Actual Impedance:	50 Ω	200 Ω	200 Ω (active balanced) (150 Ω mic)
Maximum Output Level	1 Watt @ 63 Ω	+18 dBu	+24 dBu (-6 dBu mic) with 100 Hz modulating tone
Pin Assignments:	Tip = Hot Ring = Hot Sleeve = Gnd	Tip = Hot Ring = no signal Sleeve = Gnd	1 = Ground 2 = Audio + 3 = Audio –
Phantom Power Protection?	No	Yes	Yes

Computer/Network Interface

Ethernet	USB*
RJ45	USB Series B Receptacle

^{*} USB-IF logo is a trademark of Universal Serial Bus Implementers Forum, Inc.

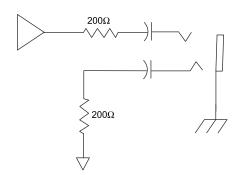
XLR



1/4" Monitor/headphone

$$\begin{array}{c|c} & 50\Omega \\ \hline & 50\Omega \\ \hline & \\ & \end{array}$$

1/4" Phone



REPLACEMENT PARTS AND ACCESSORIES

Furnished Accessories

Microphone Stand Adapter (UR2)	WA371
Zipper Bag (UR1)	26A13
Zipper Bag (UR2)	26A14
Antenna Extension Cables (2)	95A9023
RF Distribution Cables (2)	95N2035
Hardware Kit, Locking Connector	WA340
Antenna (UR1), 470-530 MHz	UA700
Antenna (UR1), 944-952 MHz	UA740
Antenna (UR1), 518-578 MHz	UA710
Antenna (UR1), 578-698 MHz	UA720
Antenna (UR1), 740-865 MHz	UA730
Two Antennas (UR4), Band Dependent (see table)	UA820
Transmitter Carrying Case	95A9053

Optional Accessories

BETA 58 Head with Grille BETA 87A Head with Grille BETA 87C Head with Grille RP SM87A Head with Grille RP	PW114 PW118 PW120 PW122 PW116 PW 180
BETA 87A Head with Grille RP BETA 87C Head with Grille RP SM87A Head with Grille RP	W120 W122 W116
BETA 87C Head with Grille RP SM87A Head with Grille RP	W122 W116
SM87A Head with Grille RP	W116
Cincil i i i i i i i i i i i i i i i i i i	
KCMO/CL Hood with Crillo DD	W 180
KSIVI9/SL Flead WILLI GILLIE	
KSM9/BK Head with Grille RP	W184
Matte Silver Grille (SM58)	143G
Matte Silver Grille (SM86)	M266
Matte Silver Grille (BETA 58)	265G
Black Grille (SM87)	214G
Matte Silver Grille (BETA 87A)	312
Matte Silver Grille (BETA 87C)	312
Black Grille (BETA 58)	323G
Black Grille (BETA 87A/BETA 87C)	324G
Belt Clip 44A	A8031
Body-Pack Pouch (Black), UR1 WA	\580B
Body-Pack Pouch (White), UR1 WA	\580W
Popper Stopper™ Windscreen A8	5WS



United States, Canada, Latin America, Caribbean: Shure Incorporated 5800 West Touhy Avenue Niles, IL 60714-4608 USA

Phone: 847-600-2000 Fax: 847-600-1212 (USA) Fax: 847-600-6446 Email: info@shure.com

www.shure.com

©2010 Shure Incorporated

Antenna Combiners and Accessories

- Antennas and receivers must be from the same frequency band.
- The supplied 1/2 wave antennas can be remotely mounted or mounted directly to the LIA845
- Antennas and cables for use with the UA845 can also be used with stand-alone UHF-R receivers.

Passive Antenna/Splitter Combiner Kit (recommended for 2 receivers)	UA221
UHF Antenna Power Distribution Amplifier	UA845-
U.S.A.	UA845SWB
Europe	UA845E
UK	UA845UK
1/2 Wave, Omnidirectional, Wideband Antenna	UA860SWB
Active Directional Wideband Antenna	UA870USTV and UA870X*
Wideband In-Line RF Amplifier	UA830USTV and UA830X*
Passive Unidirectional Wideband Antenna	PA805SWB
1/2 wave antennas (2)	
H4E, H4 Bands	UA820H4
J5E, J5 Bands	UA820J
L3E, L3 Bands	UA820L3
Q5, Q6, Q10 Bands	UA820Q
R9, ABJ, Bands	UA820A
G1 Band	UA820G
X1 Band	UA820X
10' Antenna Cable	PA725
25' Antenna Cable (RG-8/X)	UA825
50' Antenna Cable (RG-8/X)	UA850
100' Antenna Cable	UA8100

Note: USTV: 470-698 MHz. X: 944-952 MHz

Architect's and Engineer's Specifications

The wireless system shall operate in the UHF band between 470-865 MHz and 944-952 MHz, with the specific range being dependent on the user's locale. The system shall include the option of changing the operating frequency in order to avoid RF interference, enabling up to 160 systems to operate simultaneously in the same location. Preconfigured group, channel and frequency setups shall be available to ensure that multiple systems in use do not interfere with one another.

All transmitters shall be powered by 2 AA batteries and shall have a power on/off switch. The bodypack will have an LED indicating that power is on. Available transmitters shall include: a body pack for use with electric guitars, basses, and other electric instruments, and a handheld microphone for vocals. The transmitters shall have a DC/DC converter to ensure consistent performance, even if battery voltages change.

The receiver shall have a user-programmable, menu-driven LCD showing group, channel, frequency, name, squelch level, and locked/unlocked status. The system shall use technology such as MARCAD® signal combining circuitry to improve reception, minimize signal dropouts, and achieve the best possible signal-to-noise ratio. An equalizer, tone key squelch, and noise squelch circuitry shall be built into the system to provide optimal sound quality and minimize unwanted noise. The receiver shall include dual RF meters (one for each antenna), an audio level meter, and a Networking Interface connector for computer control and monitoring. The receiver shall have a volume control and an adjustable noise squelch control.

The system shall be the Shure UHF-R Wireless.

Europe, Middle East, Africa:

Shure Europe GmbH Wannenäckestr. 28, 74078 Heilbronn, Germany

Phone: 49-7131-72140 Fax: 49-7131-721414 Email: info@shure.de

Asia, Pacific:

Shure Asia Limited 22/F, 625 King's Road North Point, Island East Hong Kong

Phone: 852-2893-4290 Fax: 852-2893-4055 Email: info@shure.com.hk