# Data Sheet 8020B



### 8020B

#### **Active Monitoring System**



#### **Applications**

- Near Field Monitoring Audio Video Post Production Mobile Vans Home Theaters
- Project / Home Studios Digital Workstations Multimedia Production and Playback

#### System

The Genelec 8020B is a very compact biamplified active monitor system with performance comparable to much larger systems. The 8020B excels in applications where space is at a premium, taking full advantage of the unconventional design and advanced technologies of Genelec's 8000 Series loudspeaker range. The all-aluminium Minimum Diffraction Enclosure™ (MDE™) and advanced Directivity Control Waveguide™ (DCW™) technologies are carefully matched with complementing advanced amplifier and electronics circuitry and the latest drivers. Bass response reaches down to 65 Hz (-3 dB) with low distortion due to a uniquely new rear reflex port design. The system's excellent directivity characteristics and accurate imaging together with its compact size and flexible mounting options make the 8020B the perfect monitoring tool for a wide range of applications.

The 8020B has been specially designed to have a sufficient LF extension for a variety of situations. However if greater SPL's and a lower cutoff frequency are required, it can be complemented with Genelec 7050B subwoofer, which has a lower cutoff point of 25 Hz.

#### Integrated construction

The 8020B is very easy to set up and use, the only connections required are the mains supply and the line level input. The input is made via a balanced female XLR connector.

The volume control is located on the front panel. This allows easy level matching with other audio equipment.

The integrated design allows the amplifiers and the drivers to be calibrated as a single unit, eliminating the effects of component tolerances and ensuring consistent quality.

#### Crossover filters

The amplifier unit contains an active crossover, a feature more commonly used in large and expensive control room monitors. This is the ideal method for dividing the input signal between the driver units. The active crossover allows the overall response of the system to be optimized to an extent impossible with a passive system.

To maintain uniform frequency balance in differing acoustic environments, special calibrated controls are included in the active crossover network. These controls include "treble tilt", "bass tilt" and "bass roll-off" switches.

#### **Amplifiers**

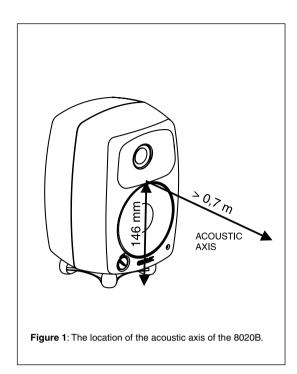
The bass and treble amplifiers produce 20 W of output power each, with very low THD and IM distortion values. The amplifiers are designed to ensure the highest subjective sound quality currently possible. The amplifier unit also contains a protection circuit that monitors the output levels and prevents any damage to the drivers. This makes the system immune to overloads and spurious signals.

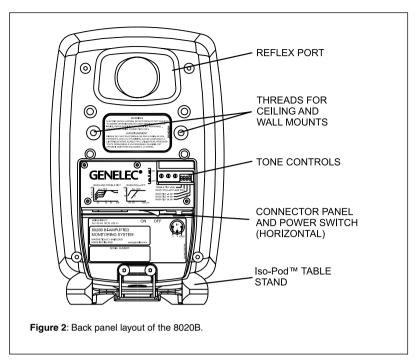
#### **Drivers**

A 19 mm (<sup>3</sup>/<sub>4</sub>") metal dome tweeter is loaded by an advanced DCW™ waveguide. The DCW™ is integrated into the one piece front baffle.

The 105 mm (4") bass cone driver is mounted in a newly designed bass reflex enclosure. The long, flow optimized reflex tube has a large cross sectional area and terminates with a wide flare at the back of the enclosure.

Protective grilles are positioned in front of both drivers. Magnetic shielding is standard on the 8020B. Shielding is vital for applications such as video post production, where stray magnetic fields must be minimized.





#### MDE™ and DCW™ Technologies

The Minimum Diffraction Enclosure™ (MDE™) Technology increases the performance of the Genelec 8000 Series loudspeakers by minimizing edge diffraction and improving frequency and power response. The edges of the enclosure are rounded and blend seamlessly into the enlarged Directivity Control Waveguide™. Surface discontinuities that cause diffraction are minimized. The curved walls of the die-cast aluminium enclosure are thin but rigid, allowing maximum internal volume while also providing improved EMC shielding and heat dissipation for the amplifiers. Locating the reflex port to the back of the enclosure allows a generously dimensioned reflex port for minimal port noise and excellent bass articulation while freeing the front baffle for an enlarged and optimized DCWTM.

The advanced DCW™ is designed to match the performance of the drivers in terms of both frequency response and directivity. This results in a smoother overall frequency response on and off axis. In addition, the improved directivity control causes more direct sound and less reflected sound to be received at the listening position, pro-

viding improved imaging and reducing the effects of differing control room acoustics. The DCW™ improves the drive unit sensitivity by +2 to +6 dB (depending on the particular application), thus also increasing the available system maximum sound pressure level.

#### Mounting

The 8020B offers several mounting options: The vibration insulating Isolation Positioner/ Decoupler™ (Iso-Pod™) table stand allows tilting the speaker for correct alignment of the acoustic axis. The stand can be attached to three mounting points allowing vertical and symmetrical horizontal positioning. On the base of the monitor is a 3/8" UNC threaded hole which can accommodate a standard microphone stand. On the rear there are two M6x10 mm threaded holes for an Omnimount® size 20.5 bracket.

#### Colours

The 8020B cabinet has a durable painted surface in Black, Silver or White.

#### Guarantee

The 8020B is guaranteed for a period of two years against faults in materials or workmanship.



**Figure 3**: The curved reflex tube provides low distortion and excellent bass extension.



**Figure 4**: The vibration isolating Iso-Pod table stand has adjustable speaker tilt.

# **GENELEC®**

## Data Sheet 8020B

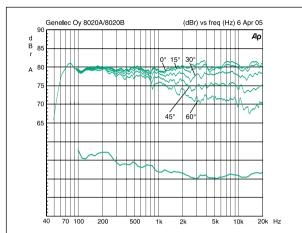


Figure 5: The upper curve group shows the horizontal directivity characteristics of the 8020B measured at 1 m. The lower curve shows the systems power response.

SYSTEM SPECIFICATIONS		
	8020B	
Lower cut-off frequency, –3 dB	≤ 65 Hz	
Upper cut-off frequency, –3 dB	≥ 21 kHz	
Free field frequency response	66 Hz – 20 kHz (± 2.5 dB)	
Maximum short term sine wave acoustic output on axis in half space, averaged from 100 Hz to 3 kHz	@ 1 m ≥ 96 dB SPL	
Maximum long term RMS acoustic output in same conditions with IEC weighted noise (limited by driver unit protection circuit	@ 1 m ≥ 95 dB SPL	
Maximum peak acoustic output per pair with music material	@ 1 m ≥ 105 dB	
Self generated noise level in half space at 1 m on axis (A-weighted)	≤ 10 dB	
Harmonic distortion at 85 dB SPL at 1 m on axis Freq: 50100 Hz > 100 Hz	< 3 % < 0.5 %	
Drivers Bass Treble	105 mm (4") cone 19 mm (3/4") metal dome Both drivers are magnetically shielded	
Weight	3.7 kg (8.1 lb)	
Dimensions Height including Iso-Pod™ table stand Height without Iso-Pod™ table stand Width Depth	242 mm (9 <sup>1</sup> / <sub>1</sub> ") 230 mm (9 <sup>1</sup> / <sub>1</sub> ") 151 mm (6") 142 mm (5 <sup>5</sup> / <sub>8</sub> ")	

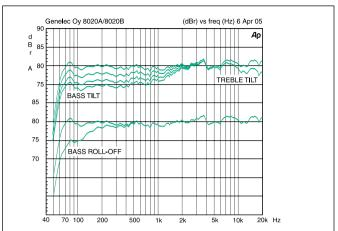


Figure 6: The curves above show the effect of the "bass tilt", "treble tilt" and "bass roll-off" controls on the free field response.

AMPLIFIER SECTION		
	8020B	
Bass amplifier short term output power Treble amplifier short term output power	20 W at 8 Ohm load 20 W at 8 Ohm load	
Long term output power is limited by driver unit protection circuitry		
Amplifier system THD at nominal output	< 0.08 %	
Mains voltage	100, 120, 220 or 230 V	
Voltage operating range:	according to region ±10 %	
Power consumption (average) Idle Full output	5 VA 50 VA	

CROSSOVER SECTION	
	8020B
Signal input connector XLR female, balanced 10 kOhm	pin 1 gnd, pin 2 +, pin 3 -
Input level for 100 dB SPL output at 1 m	-6 dBu at volume control max
Sensitivity control range	-80 dB relative to max output
Crossover frequency, Bass/Treble	3.0 kHz
Treble Tilt control operating range	0 to -2 dB @ 15 kHz
Bass Tilt control operating range in 2 dB steps	From 0 to -6 dB @ 100 Hz
Bass Roll-Off control	-6 dB step @ 85 Hz (to be used in conjunction with a 7050B subwoofer)

The 'CAL' position is with all tone controls set to 'off' and the input sensitivity control to maximum (fully clockwise).



International enquiries: Genelec, Olvitie 5 FI 74100, Iisalmi Finland Phone +358 17 83881 Fax +358 17 812 267 Email genelec@genelec.com In the USA please contact Genelec, Inc., 7 Tech Circle Natick, MA 01760 Phone +1 508 652 0900 Fax +1 508 652 0909 Email genelec.usa@genelec.com In China please contact:
Beijing Genelec Audio Co. Ltd.
Jianwai SOHO, Tower 12, Room 2605
39 East 3rd Ring Road
Chaoyang District, Beijing 100022
Phone +86 10 5869 7915
Fax +86 10 5869 7914

In Sweden please contact Genelec Sverige Ellipsvägen 10B P.O. Box 5521, S-141 05 Huddinge Phone +46 8 449 7070 Fax +46 8 708 7071 Email info@genelec.com